# Fuzzy Parameter Adaptation in Genetic Algorithms for the Optimization of Fuzzy Integrators in Modular Neural Networks for Multimodal Biometry

Denisse Hidalgo<sup>1</sup>, Leticia Cervantes<sup>2</sup>, Oscar Castillo<sup>1</sup>, Patricia Melin<sup>1</sup>, Ricardo Martínez Soto<sup>3</sup>

<sup>1</sup> Instituto Tecnológico de Tijuana, Mexico

<sup>2</sup> Universidad Iberoamericana Ciudad de México, Mexico

<sup>3</sup> Centro de Enseñanza Técnica y Superior, Mexico

{paulette1019, lettyy2685}@hotmail.com, {ocastillo, pmelin}@tectijuana.mx, ricardo.martinezsoto@cetys.mx

Abstract. In this paper, we propose a new method for fuzzy adaptation of the Gap Generation and mutation parameters in Genetic algorithms to optimize Fuzzy Systems used as integration methods in modular neural networks for multimodal biometrics. The Genetic Algorithm is an optimization method inspired on the evolutionary ideas of natural selection and genetics; therefore, we propose an improvement to the convergence of the genetic algorithms using fuzzy logic. Simulation results show that the proposed approach improves the performance of Genetic Algorithms. A comparison of the proposed method using type-1 fuzzy logic for dynamic parameter adaptation with respect to the original Genetic Algorithms approach is presented. Additionally, a statistical test is presented to prove the performance enhancement in the application provided by fuzzy parameter adaptation in the genetic algorithm. The main contribution in this work is the fuzzy adaptation of parameters in the genetic algorithm using type-1 fuzzy logic and with this finding the optimal values of the parameters of the fuzzy integrators, to improve the recognition percentage of the modular neural network for multimodal biometrics.

**Keywords.** Genetics algorithms, fuzzy systems, modular neural networks.

# **1** Introduction

Recently there has been increasing attention and interest on biometric patterns for validation and

people identification, creating in this way new applications, like passports with biometrics characteristics in a first implementation was the using face pictures, but now they include the fingerprints too, and many new applications like access systems for buildings, computers, cellphones using voice, signature and written for recognition [1, 2, 3, 4].

We know that none of human been share his own face, footprint and whistle voice because of that we can use these singularities for biometrics fundamentals, a discipline that study the patterns recognitions using the physiologic characteristics (footprint, iris, face, retina,) or behaviors (voice, signature,...).

Biometrics provides true people identification, since this technology are based on unique body features recognition, that the recognition is in function on who they are, and it could be provide a precise and efficient people control [2, 5, 6]. However, researchers are looking to create robust biometrics systems with improved techniques, in other words we are optimizing our patterns recognitions systems to increase the efficiency of the solutions [29, 30]. Meta-heuristics have developed dramatically since their inception in the early 1980's. They had widespread success in attacking a variety of practical and difficult combinatorial optimization problems.

They incorporate concepts based on biological evolution, intelligent problem solving, mathematical and physical sciences, nervous systems, and statistical mechanics [7, 28]. Therefore, the main goal of this research is an improvement to the convergence of the genetic algorithm implementing dynamic adaptation of parameters using Type-1 Fuzzy Logic of the genetic algorithm.

These metaheuristic uses parameters like mutation percentage, gap generation, crossing, and selection and these influence the behavior of it. In this work we can use two parameters for adaptation: GAP generation and mutation.

The main contribution in this paper is the fuzzy adaptation of parameters in the genetic algorithm using type-1 fuzzy logic, and thus finds the optimal values of the parameters of the fuzzy integrators, to improve the recognition percentage of the modular neuronal network for multimodal biometrics. Some authors have worked with fuzzy adaptation of different parameters in genetic algorithms for different applications such as control, statistics, mathematical functions, etc. [8, 9,10, 11, 22, 23, 24, 25, 26].

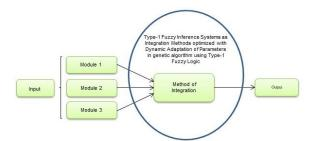
The organization of this paper is follows: In Section 2 it is explained the theoretical basis, in Section 3 the description of the proposed method is shown, in Section 4 the obtained results are presented, and statistical test are observed, finally Section 5 presents the conclusions.

# 2 Theoretical Basis

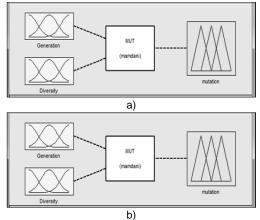
In previous work [12] we presented parameter optimizations results for the fuzzy integrator of Modular Neural Networks applied on patterns recognition using face, fingerprint and voice biometrics, getting very good results. However, we now propose a fuzzy parameters adaptation to improve on our own previous results.

### 2.1 Genetic Algorithms

The Genetic Algorithm (GA) is a search technique based on Darwin's theory evolution. They are adaptive methods that can be used to solve search and optimization problems. They are based on the genetic process of the living organisms.



**Fig. 1.** General architecture of the fuzzy adaptation of parameters in genetics algorithms for method of integration in Modular Neural Network for multimodal biometry



**Fig. 2.** Fuzzy system for dynamic adaptation of parameters a) FIS for the adaptation of the mutation parameter b) FIS for the adaptation of the GGAP parameter

Throughout the generations, the populations evolve in the same form as in nature, with the principles of natural selection and the survival of fittest, postulated by Darwin. Simulating evolution, GA's can create solutions to problems of the real world [21]. The use of new representations and the construction of new operators to manipulate information have caused that the present conception of a GA is quite different and more general than the original idea.

The procedure the GA is the following:

Begin
t = 0
to initialize P(t)
to evaluate P(t)
while (the condition of shutdown is not fulfilled) do

Fuzzy Parameter Adaptation in Genetic Algorithms for the Optimization of Fuzzy Integrators... 1095

begin	
t=t+1	
to select P(t) from P(t-1)	
to apply crossover and mutation on P(t)	
to evaluate P(t)	
end	
End	

Genetic algorithms are part of the evolutionary techniques, which have been applied on many kinds of problems helping in the search of the best solution. However, for the parameter configuration we used the error change to try the ideal parameter to obtain the best results. Therefore, because of that in this paper we are making a new method for fuzzy adaptation of parameters in Genetic algorithms to optimize Fuzzy Systems as integration methods in a modular neural network for multimodal biometrics. These methods of integration are based on techniques of type-1 fuzzy logic. In addition, the fuzzy systems are optimized whit fuzzy adaptation of parameters in genetics algorithms for its convergence; in this research the parameters of GGAP (GAP Generation, how many new individuals are created in each cycle) and Mutation (Mutation percentage for maintain the genetic diversity) are being used.

## **3 Proposed Method**

Figure 1 shows the general architecture of the fuzzy adaptation of parameters in genetics algorithms; where we can see that the genetic algorithm whit dynamic adaptation of parameters was used to obtain the type-1 fuzzy inference systems with Gaussian, triangular and trapezoidal membership functions and these are used as integration methods in the MNN's.

The input data that was used to carry out the training of the modular neural network were images of the face of 30 different people, to perform the training without noise, in addition to using 30 images of the face of these same people but with different gestures, to use them in training with noise. The images used were preprocessed with the Wavelet Function to obtain better results in training [27].

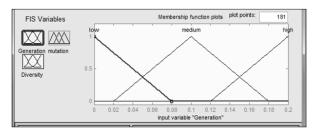


Fig. 3. First Input (Generation)

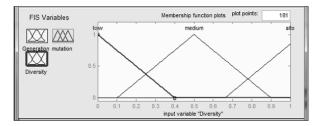


Fig. 4. Second Input (Diversity)

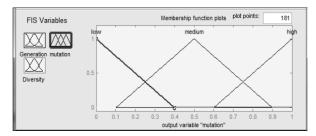


Fig. 5. Output (Mutation)

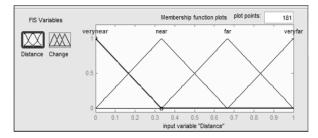
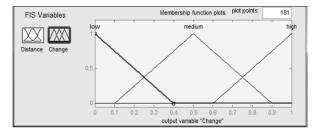


Fig. 6. Input (Distance)



**Fig. 7.** Output (Replacement percentage of individuals)

Computación y Sistemas, Vol. 24, No. 3, 2020, pp. 1093–1105 doi: 10.13053/CyS-24-3-3329

Expe-	Indivi-	Recom-	Stop	Executi	=
riment	duals	bination	Generation	Time of	GA
1	100	0.1	100	22 min	0.00316636
2	90	0.2	22	3 min	0.0001083
3	80	0.3	100	12 min	0.00167717
4	70	0.5	7	1 min	0.00328737
5	60	0.45	100	9 min	0.00093953
6	50	0.65	10	43 sec	0.00124117
7	40	0.7	3	15 sec	0.00120496
8	30	0.6	100	8 min	0.00888745
9	20	0.8	55	1 min	0.10445096
10	10	0.9	4	4 sec	0.0213644
11	5	1	61	15 sec	7.33E-04
12	15	0.95	2	5 sec	0.03827975
13	25	0.85	100	20 min	0.08112368
14	35	0.65	5	16 sec	0.00075787
15	45	0.75	8	32 sec	0.012451
16	55	0.6	3	15 sec	0.00143558
17	65	0.4	6	45 sec	0.00523334
18	75	0.35	11	2 min	2.18E-05
19	85	0.25	100	12 min	0.00055517
20	95	0.15	100	14 min	0.00033376

**Table 1.** GA Results obtaining Type-1 Fuzzy Inference

 Systems with Gaussian Membership Functions

**Table 2.** GA Results obtaining Type-1 Fuzzy InferenceSystems with Triangular Membership Functions

Expe- riment	Indivi- duals	Recombi- nation	Stop Gene ration	Execution Time of GA	Error
1	100	0.1	51	7 min	0.0001414
2	90	0.2	100	12 min	0.0009698
3	80	0.3	100	11 min	0.0006721
4	70	0.5	76	7 min	0.0007262
5	60	0.45	20	2 min	0.0006552
6	50	0.65	100	6 min	0.0003168
7	40	0.7	21	1 min	0.0001046
8	30	0.6	85	4 min	7.87E-05
9	20	0.8	28	1 min	0.0004417
10	10	0.9	100	1 min	2.90E-05
11	5	1	77	33 seg	9.52E-04
12	15	0.95	27	35 seg	0.0066135
13	25	0.85	100	3 min	0.005414
14	35	0.65	13	1 min	0.0004469
15	45	0.75	43	3 min	0.0007217
16	55	0.6	100	7 min	1.32E-06
17	65	0.4	84	8 min	0.0001259
18	75	0.35	100	10 min	6.53E-05
19	85	0.25	23	3 min	0.0010608
20	95	0.15	100	12 min	0.0035257

The modular neuronal network that was trained has three modules, one for face, another for fingerprint and finally the one used for voice, each of the three modules has three sub-modules, the output of the RNM is a vector of 30 activations (in this case because the network has been trained with 30 different people), which are calculated after having simulated the Network once it has been trained.

Once the winning activations for each module have been obtained, they are entered into the fuzzy integrator, in which said activations are evaluated and depending on the characteristics of the fuzzy integrator; a final output result was obtained, which will tell us, which is the winning module.

The result of the fuzzy system will tell us which module it belongs to, and once this information is obtained, it will be possible to know which person has been recognized. In this section, a mathematical representation of fuzzy system for input and output variables is presented and explained below.

For the Fuzzy Adaptation of Parameters in Genetic Algorithms, we use Type-1 Fuzzy Systems and Gaussian, triangular and trapezoidal membership functions respectively for each fuzzy system used as we can see the Figure 2.

The type-1 Fuzzy Inference System in a) figure 2 is a fuzzy system that has 2 inputs, which are composed by three membership functions (low, medium, high) each; and an output that defines the mutation that will work in the next generation. The Generation variable is defined by Eq. 1 and Diversity variable is defined by Eq. 2:

$$Generation = \frac{Current Generation}{Maximum Generations},$$
 (1)

where:

*Generation* is a percentage of the elapsing generations,

*Current generation* represents the number of elapsing generations, and

*Maximum number of generations* is the total number of generations set for the optimization algorithm to find the best possible solution:

$$Diversity = 1 - \frac{\Sigma n (n-1)}{N(N-1)},$$
(2)

where:

Fuzzy Parameter Adaptation in Genetic Algorithms for the Optimization of Fuzzy Integrators... 1097

Experiment	Individuals	Recombination	Stop Generation	Execut. Time of GA	Error
1	100	0.1	150	23 min	0.029779
2	90	0.2	100	7 min	0.0154958
3	80	0.3	100	6 min	0.0287844
4	70	0.5	100	3 min	0.0362728
5	60	0.45	100	3 min	0.0312307
6	50	0.65	100	3 min	0.0146283
7	40	0.7	100	2 min	0.0442655
8	30	0.6	100	4 min	0.0356279
9	20	0.8	100	3 min	0.0196686
10	10	0.9	100	30 seg	0.0485201
11	5	1	100	49 seg	0.0205001
12	15	0.95	100	2 min	0.0150341
13	25	0.85	100	30 seg	0.0174069
14	35	0.65	100	1 min	0.0439742
15	45	0.75	100	2 min	0.0515563
16	55	0.6	100	1 min	0.022966
17	65	0.4	100	1 min	0.0450856
18	75	0.35	100	2 min	0.0381298
19	85	0.25	100	2 min	0.0199817
20	95	0.15	100	3 min	0.0387323

Table 3. GA Results obtaining Type-1 Fuzzy Inference Systems with Trapezoidal Membership Functions

 Table 4. Results of the simple GA and fuzzy adaptation of parameters in GA obtained Type-1 Fuzzy Integrators with

 Gaussian membership functions

Achieved error with simple GA	Achieved error with fuzzy adaptation of parameters in GA
0.000164788	0.00316636
0.183854323	0.0001083
0.00181081	0.001677168
73090.12557	0.00328737
0.02483356	0.000939528
0.00011068	0.001241168
0.06011866	0.001204955
0.03585971	0.008887452
0.006970346	0.104450958
0.04190672	0.021364401
0.0045917	7.33E-04
0.26194236	0.038279747
0.10640646	0.081123681
0.00346566	0.000757873
0.00036119	0.012450999
44912.1226	0.00143558
110898.583	0.005233336
0.000164788	2.18E-05
0.00444927	0.00055517
48898.7709	0.000333762
	Average Error
0.041501285	0.014362642

**Table 5.** Results of the simple GA and fuzzy adaptation

 of parameters in GA obtained Type-1 Fuzzy Integrators

 with Triangular membership functions

Achieved error with simple GA	Achieved error with fuzzy adaptation of parameters in GA
0.000673922	0.00014141
6.617518707	0.000969832
0.000038401	0.000672131
1.130730602	0.000726169
0.0004582	0.000655161
283.15693	0.00031685
0.000075054	0.000104614
108.094781	7.87E-05
0.00050029	0.000441674
0.00522077	2.90E-05
Achieved error with simple GA	Achieved error with fuzzy adaptation of parameters in GA
0.00263167	9.52E-04
0.00123392	0.006613505
0.000073374	0.005413976
0.00040778	0.000446921
0.00104095	0.00072175
0.000017082	1.32E-06
4.13E-05	0.000125909
0.000085732	6.53E-05
0.00119261	0.001060834
105.15822	0.003525663
Avera	age Error
0.389196189	0.001153127

n = Number of individuals of one generation,

N =Total of individuals of all generations,

t = Total of generations.

In Figures 3, 4 and 5, we can find the structure of the inputs and the output of this fuzzy system.

The type-1 Fuzzy Inference System in b) figure 2, is a fuzzy system that has 1 input (Distance) which measure how close we are to the solution for the convergence algorithm and is composed by four membership functions (very near, near, far, very far) each; and an output that defines the replacement percentage of individuals for the next

Computación y Sistemas, Vol. 24, No. 3, 2020, pp. 1093–1105 doi: 10.13053/CyS-24-3-3329

	•
Achieved error with simple GA	Achieved error with fuzzy adaptation of parameters in GA
0.00099803	0.02977899
3097.958065	0.0154958
291.036452	0.0287844
76.61166065	0.03627281
75.0541794	0.03123067
0.00019062	0.0146283
0.00075258	0.04426546
0.00113649	0.03562794
669.433397	0.01966862
0.0002004	0.04852013
4.66257156	0.02050014
61.8436939	0.01503412
524.623463	0.01740691
543.50034	0.04397423
4147.1825	0.05155631
2711.06294	0.02296604
285.2064364	0.04508558
0.001008539	0.03812983
4.6453E-05	0.01998168
331.232653	0.03873225
Avera	age Error
0.298306163	0.03088201

**Table 6.** Results of the simple GA and fuzzy adaptation

 of parameters in GA obtained Type-1 Fuzzy Integrators

 with Trapezoidal membership functions

generation. The Distance was calculated using Euclidean Distance defined by Eq.3 [13]:

Distance 
$$\{\bar{A}, \bar{B}\} = \sum_{i=1}^{n} \sqrt{(a_i - b_i)^2}$$
 (3)

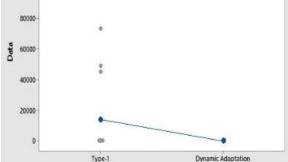
where:

 $\overline{A}, \overline{B}$  = Two columns of data to be compared where  $\overline{A}$  is the base value and  $\overline{B}$  is the result of the simulation,

n = The number of individuals in the generation, and a and b = The values of each iteration.

Table7.StatisticsTestusedGaussianmembership functions in fuzzy dynamic adaptationof parameters

Two-Sample T-test and CI: simple GA, Fuzzy adaptation of parameters in GA					
		Meth	od		
µ1: mean of S	Simple	GA with typ	e-1 fuzzy lo	gic integrators	
µ2: mean of F 1 fuzzy logic i			f parameters	s in GA with type-	
Diferance: µ1 analysis	- µ2 N	ote: equal v	ariances are	assumed for this	
	[	Descriptive	Statistic		
Sample	Ν	Mean	StDev	SE Mean	
Simple GA	20	13890	30942	6919	
Fuzzy adaptation of parameters	20	0.0144	0.0286	0.0064	
	Estin	nation for t	he Differen	се	
Differenc	е	Pooled	d StDev	95% CI for Difference	
13890		21879		(-116, 27896)	
		Tes	t		
	Null	hypothesis	H0: µ1 - µ2	2	
1	Alterna	tive hypoth	esis H1: µ1	- µ2	
T-Value		C	)F	P-Value	
2.01		3	38	0.052	
120000-		•			



**Fig. 8.** Individual Value Plot of Simple GA, Fuzzy adaptation of parameters in GA for Gaussian MF's

In Figures 6, and 7 we can see the structure of the inputs and the output of this fuzzy system. We use Type-1 Fuzzy Systems and Gaussian, triangular and trapezoidal membership functions respectively.

# **4 Simulation Results**

In this paper, a comparison is made between type-1 fuzzy integration methods of a modular neuronal network optimized with GA; where we emphasize its optimization of parameters to improve results.

We make several experiments using genetics algorithms to create a Type-1 Fuzzy Inference System (Type-1 FIS), with Gaussian, Triangular and, Trapezoidal membership functions like fuzzy integrator with a dynamic parameter adaptation in the GA using type-1 fuzzy logic and getting a comparative with the previous work results [14].

It is important to mention that was optimized using the adaptation of two parameters, mutation and gap generation were adapted using fuzzy systems and the behavior result is shown in the following tables.

For these experiments, we used 100 individuals in the maximal Number of generations, Roulette method as a selection, real-value Mutation, simple and multipoint recombination for the Genetic Algorithm with Mutation and GAP Generation dynamic parameters in the GA. In all cases the individuals and recombination percentage parameters are selected based on several experiments that we performed, this is, by trial and error we chose these parameters.

We can see in Table 1, 20 experiments are performed obtaining type-1 FIS with Gaussian membership functions and fuzzy adaptation of parameters. The obtained average error for results in table 1 is 0.014362642 with minimal error from 2.18E-05.

In Table 2, we can find 20 experiments are performed obtaining type-1 fuzzy systems with Triangular membership functions. The obtained average error for the results in table 2 is 0.0011531 with minimal error of 1.3233E-06.

In Table 3, we can see 20 experiments are performed obtaining type-1 FIS with Trapezoidal membership functions. The obtained average error

for results in table 3 is 0.03088201 with minimal error from 0.0146283.

Comparing the previous work results [14], we can observe in Tables 4, 5 and 6 the behavior of the GA, where we can see that a minimum error is reached using the technique of adaptation of dynamic parameters for the experiments of the fuzzy integrators for each membership function (Gaussian, Triangular and Trapezoidal) and average errors.

For this last case with Type-1 Fuzzy Integrators with Trapezoidal membership functions, we can see that in the experiments with simple GA we found better minimum error, but on average we achieved to improve the error with fuzzy adaptation of parameters in GA; therefore, fuzzy integrators with triangular membership functions in the modular neuronal network for multimodal biometry were tested. For the statistic test, we used the T-Student method for the previous results; in these results, DF represents degrees of freedom, the tvalue represents the size of the difference relative to the variation in your sample data, and T-value illustrates the calculated difference represented as standard error. If T-value is close to 0 this means. there is not a significant difference. If P value is very low ( $\alpha$ < level) then the null hypothesis is rejected and finally the conclusion will be that there is a statistically significant difference.

Next, in Table 7, we can find the results of the statistic test with fuzzy dynamic adaptation using Gaussian membership functions.

Figure 8 and 9 show the individual values and boxplot of the achieved error of genetic algorithm execution with Gaussian membership functions, which both are using the simple genetic algorithm and the improve type-1 fuzzy adaptation in mutation and GAP generation parameters.

Table 8 show the results of the statistic test with fuzzy dynamic adaptation using triangular membership functions, that we found an improvement around a 0.3880 of the dynamic fuzzy adaptation against simple genetic algorithm configuration.

Figures 10 and 11 show the individual values and boxplot of the achieved error of genetic algorithm execution with triangular membership functions, which both are using the simple genetic algorithm and the improve type-1 fuzzy adaptation in mutation and GAP generation parameters. 
 Table 8. Statistics Test used Triangular membership functions in fuzzy adaptation of parameters

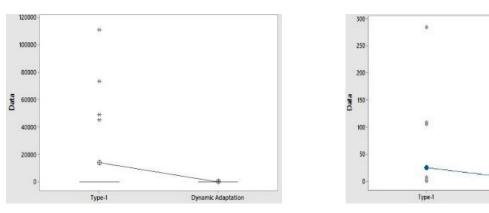
			aptation of		
	Method				
imple G	A with type-1	fuzzy logic i	ntegrators		
μ2: mean of Fuzzy adaptation of parameters in GA with type-1 fuzzy logic integrators					
te: equa	al variances a	re assumed	for this analysis		
Des	criptive Stati	stics			
Ν	Mean	StDev	SE Mean		
20	25.2	68.9	15		
20	0.00115	0.00184	0.00041		
Estima	ation for Diff	erence			
	Pooled S		% CI for fference		
	48.7	(-6	6.0, 56.4)		
	Test				
Null hy	pothesis H0:	μ1 - μ2			
ernative	hypothesis	H1: µ1 - µ2			
	DF	P-	Value		
	38		0.11		
	pa imple G adaptati lo te: equa Deso N 20 20 Estima	parameters in C Method imple GA with type-1 adaptation of parame logic integrator te: equal variances a Descriptive Stati N Mean 20 25.2 20 0.00115 Estimation for Diffe Pooled S 48.7 Test Null hypothesis H0: emative hypothesis DF	imple GA with type-1 fuzzy logic i adaptation of parameters in GA w logic integrators te: equal variances are assumed Descriptive Statistics N Mean StDev 20 25.2 68.9 20 0.00115 0.00184 Estimation for Difference Pooled StDev Di 48.7 (-6 Test Null hypothesis H0: μ1 - μ2 emative hypothesis H1: μ1 - μ2 DF P-		

**Table 9.** Statistics Test used Trapezoidal membership functions in fuzzy adaptation of parameters

Two-Sample T-		CI: simple GA rameters in GA	, ,	daptation of
		Method		
µ1: mean of Si	mple GA	A with type-1 fu	uzzy logic	integrators
μ2: mean of Fuzzy a		on of paramete gic integrators		with type-1 fuzzy
Diferance: µ1 µ2 Not	e: equa	l variances are	e assumed	d for this analysis
	Desc	riptive Statist	tics	
Sample	N	Mean	StDe v	SE Mean
Simple GA	20	641	1197	268
Fuzzy adaptation of parameters	20	0.0309	0.012 2	0.0027
	Estima	tion for Differ	rence	
Difference		Pooled Sti	Dev	95% CI for Difference
641		847		(99,1183)
		Test		
	Null hyp	othesis H0: µ	1 - µ2	
Alte	rnative l	hypothesis H	1: µ1 - µ2	
T-Value		DF		P-Value
2.39		38		0.022

Dynamic Adaptation

Fuzzy Parameter Adaptation in Genetic Algorithms for the Optimization of Fuzzy Integrators... 1101



**Fig. 9.** Boxplot of Simple GA, Fuzzy adaptation of parameters in GA for Gaussian MF's

**Fig. 10.** Individual Value Plot of Simple GA, Fuzzy adaptation of parameters in GA for Triangular MF's

Table 10. Results of recognition of the modular neural networks with test of fuzzy integrators whit simple GA

Neural Network Training	Percentage of Recognition with Simple GA	Execution Time
1	26.67%	01:14:16
2	27.78%	01:50:48
3	31.11%	00:47:26
4	30.37%	01:06:37
5	32.59%	00:47:33
6	33.33%	01:10:06
7	12.59%	01:07:10
8	27.41%	00:54:56
9	31.85%	01:11:56
10	21.15%	01:49:43
11	31.48%	00:48:04
12	35.93%	00:47:26
13	26.67%	01:22:33
14	30.74%	00:35:34
15	35.93%	00:50:17
16	34.81%	01:10:40
17	32.59%	00:48:45
18	33.33%	00:39:13
19	23.70%	01:17:49
20	31.48%	00:43:57

Finally, Table 9 shows the results of the statistic test with fuzzy dynamic adaptation using trapezoidal membership functions. Figures 12 and 13 show the individual values and boxplot of the achieved error of genetic algorithm execution with trapezoidal membership functions, which both are using the simple genetic algorithm and the improve type-1 fuzzy adaptation in mutation and GAP generation parameters. We used fuzzy logic systems to optimize the mutation and GAP generation parameters of the genetic algorithm. We can observe an improvement performance using dynamic parameter adaptation, giving the triangular membership function configuration in the modular neural network fuzzy integrator to pattern recognition the best average value of the performed test. In Table 10, we can find the test performed in the modular neural network for multimodal biometry, in first place, we make the training of the modular neuronal network with optimized fuzzy integrators using a simple GA and we obtain 29.58% of average recognition.

#### ISSN 2007-9737

1102 Denisse Hidalgo, Leticia Cervantes, Oscar Castillo, Patricia Melin, Ricardo Martínez Soto

Neural Network Training	Percentage of Recognition with FuzzyGA	Execution Time
1	75.97%	01:10:08
2	78.74%	01:35:40
3	91.06%	00:49:17
4	90.20%	01:00:28
5	91.15%	00:43:23
6	91.20%	01:05:03
7	69.72%	01:15:25
8	91.29%	00:57:49
9	91.33%	01:18:57
10	90.46%	01:52:47
11	76.88%	00:41:06
12	77.68%	00:46:52
13	68.18%	00:38:46
14	79.29%	01:32:42
15	91.61%	00:54:27
16	77.41%	01:25:56
17	91.70%	00:47:49
18	91.74%	00:42:53
19	89.97%	01:17:25
20	82.44%	00:39:29

 Table 11. Results of recognition of the modular neural networks with test of fuzzy integrators whit Fuzzy

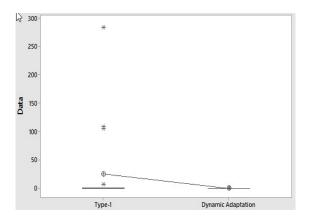
 Adaptation in the GA

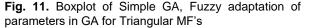
**Table 12.** Comparison results of recognition of the modular neural networks with test of fuzzy integrators whit

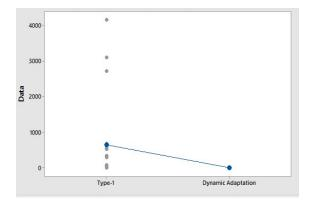
 Simple GA and Fuzzy GA.

Neural Network Training	Percentage of Recognition with Simple GA	Percentage of Recognition with Fuzzy GA
1	26.67%	75.97%
2	27.78%	78.74%
3	31.11%	91.06%
4	30.37%	90.20%
5	32.59%	91.15%
6	33.33%	91.20%
7	12.59%	69.72%
8	27.41%	91.29%
9	31.85%	91.33%
10	21.15%	90.46%
11	31.48%	76.88%
12	35.93%	77.68%
13	30.74%	68.18%
14	26.67%	79.29%
15	35.93%	91.61%
16	34.81%	77.41%
17	32.59%	91.70%
18	33.33%	91.74%
19	23.70%	89.97%
20	31.48%	82.44%

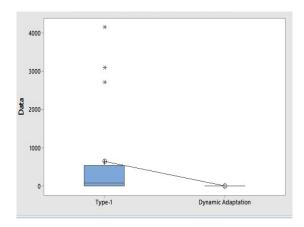
Fuzzy Parameter Adaptation in Genetic Algorithms for the Optimization of Fuzzy Integrators... 1103







**Fig. 12.** Individual Value Plot of Simple GA, Fuzzy adaptation of parameters in GA for Trapezoidal MF's



**Fig. 13.** Boxplot of Simple GA, Fuzzy adaptation of parameters in GA for Trapezoidal MF's

On the other hand, table 11 shows the results of 20 tests using the modular neuronal network integrator obtained by GA with the fuzzy dynamic adaptation parameter.

The percentage of recognition improved evidently with the fuzzy Type-1 Integrators optimized with the fuzzy adaptation of parameters, obtaining 84.40% of average recognition; achieving a 91.74% as the best percentage of recognition and 75.97% as the worst.

Finally, Table 12 shows comparison results of recognition between optimized fuzzy integrators with simple GA and fuzzy integrators optimized by GA dynamic fuzzy parameters adaptation, where the GA dynamic fuzzy parameters adaptation present a remarkable improvement in the 100% of test.

Table 12 shows the comparison of the recognition percentages of each modular neural network. We can appreciate the improvement of the recognition using Fuzzy GA against Simple GA. Table 11 shows an average percentage of 84.40% using the modular neural network with optimized integrator by Fuzzy GA showing a remarkable performance with the proposed fuzzy dynamic parameter adaptation.

# **5** Conclusions

In this paper a dynamic adaptation of parameter using type-1 fuzzy logic was proposed to optimize the parameters of membership functions for a type-1 fuzzy integrator of a modular neural network for multimodal biometry.

The main contribution in this work is the fuzzy adaptation of parameters in the genetic algorithm using type-1 fuzzy logic and thus finds the optimal values of the parameters of the fuzzy integrators, to improve the recognition percentage of the modular neural network for multimodal biometrics.

A comparative study of fuzzy integrators methods for modular neural networks in biometry applications is presented. We optimized a type-1 fuzzy integrator using a dynamic fuzzy parameter adaptation in the genetic algorithms against a type-1 fuzzy integrator with simple GA optimization.

The comparison was performed with the simulation results of pattern recognition which the best results were obtained using the dynamic fuzzy

parameters adaptation in the GA to answer integration in modular neural network for multimodal biometry.

Genetic algorithms produced good results using the fuzzy parameter adaptation, which compared with the previous works we can notice that there is an increase in the recognition percentage in the neural network for multimodal biometry.

As future work, we can apply the approach in other applications, like in [31-33].

## References

- Aaraj, N., Ravi, S., Raghunathan, A., & Jha, N.K. (2007). Hybrid architectures for efficient and secure face authentication in embedded systems. *IEEE Transactions on Very Large Scale Integration* (VLSI) Systems, Vol. 15, No. 3, pp. 296–308.
- Shekhar, S., Patel, V.M., Nasrabadi, N.M., & Chellappa, R. (2014). Joint sparse representation for robust multimodal biometrics recognition. *IEEE Transactions on Pattern Analysis and Machine Intelligence*, Vol. 36, No. 1, pp. 113–126. DOI: 10.1109/TPAMI.2013.109.
- 3. Melin, P. & Castillo, O. (2005). Hybrid Intelligent Systems for Pattern Recognition Using Soft Computing. Springer.
- Hakånsson, B. & Ortiz-Catalan, M. (2014). Realtime and simultaneous control of artificial limbs based on pattern recognition algorithms. *IEEE Transactions on Neural Systems and Rehabilitation Engineering*, Vol. 22, No. 4, pp. 756–764. DOI: 10.1109/TNSRE.2014.2305097.
- Tolosana, R., Vera-Rodriguez, R., Fierrez, J., & Ortega-Garcia, J. (2018). Exploring recurrent neural networks for on-line handwritten signature biometrics. *IEEE Access*, Vol. 6, pp. 5128–5138. DOI:10.1109/ACCESS.2018.279 3966.
- Tome, P., Fierrez, J., Vera-Rodriguez, R., & Nixon, M.S. (2014). Soft biometrics and their application in person recognition at a distance. *IEEE Transactions on Information Forensics and Security*, Vol. 9, No. 3, pp. 464–475. DOI: 10.1109/TIFS.2014.2299975.
- Osman, I.H. & Kelly, J.P. (1997). Meta-heuristics, theory and applications. *Journal of the Operational Research Society*, Vol.48, No.6, pp. 657–657. DOI: 10.1057/palgrave.jors.2600781.
- Abraham, A., Haqiq, A., Muda, A.K., & Gandhi, N. (2017). Innovations in bio-inspired computing and applications. *Proceedings of the 8th International*

Conference on Innovations in Bio-Inspired Computing and Applications (IBICA '17).

- 9. Olivas, F., Valdez, F., & Castillo, O. (2017). Dynamic parameter adaptation using interval type-2 fuzzy logic in bio-inspired optimization methods. *Advances in Intelligent Systems and Computing*, Vol. 735, pp. 1–12.
- Valdez, F., Castillo, O., & Olivas, F. (2018). Comparison of bio-inspired methods with parameter adaptation through interval type-2 fuzzy logic. Fuzzy Logic Augmentation of Neural and Optimization Algorithms: Theoretical Aspects and Real Applications, Vol. 749, pp. 39–53.
- Amador-Angulo, L., Perez, J., Caraveo, C., Valdez, F., Castillo, O., & Olivas, F. (2017). Comparative study of type-2 fuzzy particle swarm, bee colony and bat algorithms in optimization of fuzzy controllers. *Algorithms*, Vol. 10, No. 3, pp. 101. DOI:10.3390/2Fa10030101.
- Castillo, O., Melin, P., & Hidalgo, D. (2008). Interval type-2 fuzzy inference systems as integration methods in modular neural networks for multimodal biometry and its optimization with genetic algorithms. *International Journal of Biometrics*, Vol. 1, No. 1, pp. 114–128. DOI: 10.1504/IJBM.2008.018666.
- Montechiesi, L., Cocconcelli, M., & Rubini, R. (2016). Artificial immune system via euclidean distance minimization for anomaly detection in bearings. *Mechanical Systems and Signal Processing*, Vol. 76–77, pp. 380–393. DOI: 10.1016/j.ymssp.2015.04.017.
- Castillo, O., Melin, P., & Hidalgo, D. (2009). Type-1 and type-2 fuzzy inference systems as integration methods in modular neural networks for multimodal biometry and its optimization with genetic algorithms. *Information Sciences*, Vol. 179, No. 13, pp. 2123–2145. DOI:10.1016/j.ins.2008.07.013.
- Fdez-Riverola, F. & Corchado, J.M. (2000). Sistemas híbridos neuro-simbólicos: Una revisión. Inteligencia Artificial. *Revista Iberoamericana de Inteligencia Artificial*, Vol. 4, No. 11 pp. 12–26.
- **16. Medsker, L.R. (1995).** *Hybrid Intelligent Systems.* Springer US.
- **17. Samarasinghe, S. (2007).** Neural Networks for Applied Sciences and Engineering. Auerbach Publications.
- Roger-Jang, J.S., Sun, C.T., & Mizutani, E. (1997). Neuro-Fuzzy and soft computing. Upper Saddle River, NJ: Prentice Hall.
- **19. Zadeh, L.A. (1989).** Knowledge representation in Fuzzy Logic. *IEEE Transactions on Knowledge Data Engineering*, Vol. 1, pp. 89.

Computación y Sistemas, Vol. 24, No. 3, 2020, pp. 1093–1105 doi: 10.13053/CyS-24-3-3329

- 20. Chen, G. & Pham, T.T. (2001). Introduction to fuzzy sets, fuzzy logic and fuzzy control systems. Boca Raton: CRC Press.
- **21.** Mijwel, M.M. (2016). *Genetic algorithm optimization by natural selection*. Computer Science.
- Cervantes, L., Castillo, O., Hidalgo, D., & Martínez-Soto, R. (2018). Fuzzy dynamic adaptation of gap generation and mutation in genetic optimization of type 2 fuzzy controllers. *Advances in Operations Research*, Vol. 2018, pp. 1–13. DOI:10.1155/2018/9570410.
- Castillo, O., Valdez, F., Soria, J., Amador-Angulo, L., Ochoa, P., & Peraza, C. (2019). Comparative study in fuzzy controller optimization using bee colony, differential evolution, and harmony search algorithms. *Algorithms*, Vol. 12, No. 1. DOI:10.3390/a12010009.
- Olivas, F., Valdez, F., Melin, P., Sombra, A., & Castillo, O. (2019). Interval type-2 fuzzy logic for dynamic parameter adaptation in a modified gravitational search algorithm. *Information Science*, Vol. 476, pp. 159–175. DOI:10.1016/j.ins.2018. 10.025.
- Bernal, E., Castillo, O., Soria, J., & Valdez, F. (2017). Imperialist competitive algorithm with dynamic parameter adaptation using fuzzy logic applied to the optimization of mathematical functions. *Algorithms*, Vol. 10, No.1. DOI:10.3390/ a10010018.
- Castillo, O., Valdez, F., Soria, J., Amador-Angulo, L., Ochoa, P., & Peraza, C. (2019). Comparative study in fuzzy controller optimization using bee colony, differential evolution, and harmony search algorithms. *Algorithms*, Vol. 12, No. 1. DOI:10.3390/a12010009.
- Alvarado, M., Melin, P., López, M., Mancilla, A., & Castillo, O. (2009). A hybrid approach with the wavelet transform, modular neural networks and

fuzzy integrals for face and fingerprint recognition. *IEEE Workshop on Hybrid Intelligent Models and Applications*. DOI: 10.1109/HIMA.2009.4937820.

- 28. Castillo, O. & Melin, P. (2015). Fuzzy Logic Augmentation of Nature inspired Optimization Metaheuristics, Studies in computational Intelligence. Springer.
- Adjimi, A., Hacine-Gharbi, A., Ravier, P., & Mostefai, M. (2017). Extraction and selection of binarised statistical image features for fingerprint recognition. *International Journals on Biometrics*, Vol.9, No.1, pp. 67–80. DOI:10.1504/IJBM. 2017.084133.
- **30.** Ali, A.M., Zhuang, H., & Ibrahim, A.K. (2017). An approach for facial expression classification. *International Journal of Biometrics*, Vol. 9, No.2, pp. 96–112. DOI: 10.1504/IJBM.2017.10006477.
- Sanchez, M. A., Castillo, O., Castro, J.R., & Melin, P. (2014). Fuzzy granular gravitational clustering algorithm for multivariate data. *Information Sciences*, Vol. 279, No. 20, pp. 498–511. DOI: 10.1016/j.ins.2014.04.005.
- **32.** Sánchez, D. & Melin, P. (2014). Optimization of modular granular neural networks using hierarchical genetic algorithms for human recognition using the ear biometric measure. *Engineering Applications of Artificial Intelligence,* Vol. 27, pp. 41–56. DOI: 10.1016/j.engappai.2013.09.014.
- **33. Sánchez, D., Melin, P., & Castillo, O. (2017).** Optimization of modular granular neural networks using a firefly algorithm for human recognition. *Engineering Applications of Artificial Intelligence*, Vol. 64, pp. 172–186. DOI: 10.1016/j.engappai. 2017.06.007.

Article received on 08/01/2020, accepted on 09/05/2020. Corresponding author is Oscar Castillo.