Saïd Khelifa, Zoulikha Mekkakia Maaza

Université des Sciences et de la Technologie d'Oran Mohamed Boudiaf, Laboratoire SIMPA, Oran, Algeria

{said.khelifa, zoulikha.mekkakia}@ univ-usto.dz

Abstract. Mobile Ad Hoc Networks (MANETs) are selfconfiguring, infrastructure-less networks of mobile nodes connected through wireless links. Since MANETs comprise of mobile nodes, the nodes participating in the network usually need to be untethered, and thus powered by batteries, which provide limited energy. Reducing energy consumption during routing is one of the major issues of such mobile environments. This paper presents a new energy-efficient routing approach based on a genetic algorithm. In this approach, the genetic algorithm is applied to find a path with the lowest energy cost to the destination using a new fitness function based on a combination of multiple layer energy metrics, namely: Transmission and Reception power, Node connectivity index, and Remaining energy capacity. The outcome of our approach was compared with other recent studies, preliminary experimental results show the effectiveness of our proposed approach to solve the problem of energy consumption.

Keywords. Mobile ad hoc networks (manets), energy efficiency, routing, genetic algorithms.

1 Introduction

Mobile Ad Hoc Networks (MANETs) can be defined as a collection of mobile nodes that dynamically form a temporary network without using any centralized network infrastructure to ensure communication [1]. In MANETs, the mobile nodes are connected through wireless links. Each mobile node can act both as an end node and as an intermediate node relaying packets for the benefit of other nodes [2].

Since MANETs comprise of mobile nodes, the nodes participating in the network usually need to be untethered, and thus powered by batteries, which provide limited energy. As mobile nodes are constantly communicating with each other, the energy dissipation rate is higher. Due to the limited capacity of mobile node batteries, energy conservation is a fundamental criterion when designing routing algorithms. Routing is one of the main factors affecting the energy dissipation rate in MANETs. Therefore, energy efficiency has drawn the attention of the researcher community. Most of the research work focuses on developing an accurate energy-efficient routing protocol.

Energy-efficient routing protocols amend the shortest path by including energy as the criteria to select the best path. The current energy-efficient routing protocols perform two tasks:

- 1. It tends to reduce the energy required for performing active communication when mobile nodes are receiving or transmitting the data packets.
- 2. It tends to reduce the passive energy that the mobile nodes consume in its idle mode when they just communicate control messages and not data packets.

It has been demonstrated that the energyefficient routing problem in Manets is an NP-hard problem [3], and therefore difficult to solve. Metaheuristic algorithms have been devised to find the proper solutions for the NP-hard problems in a reasonable time [4].

The population-based metaheuristic algorithms play a very important role in finding the best optimal paths in routing. Genetic Algorithm (GA) is a population-based metaheuristic algorithm, which is considered as a powerful tool to solve the NPhard problems [5].

In this paper, we propose a new optimization approach for energy-efficient routing based on a Genetic Algorithm to find a path(s) with the lowest energy cost while routing data in MANETs. In the proposed approach, a new fitness function is designed. This function is based on three multiplelayer energy metrics: (1) Transmission and Reception Power, (2) Node connectivity index, and (3) Remaining energy capacity.

Due to the mobility of nodes in MANETs, new energy-efficient path need to be constantly recalculated. Genetic Algorithm makes possible maintaining a backup of paths that consume minimum power. Therefore, our approach also aims to find alternative paths, which can substitute the original path found when it is no longer operational. Our proposed approach solves two problems:

- 1. Finding an optimal energy-efficient path to transfer data between mobile nodes.
- 2. Providing alternate paths when one path gets failed.

Experiments have proved that our approach is effective and efficient. The remainder of this paper is structured as follows: In section 2, we provide a short discussion of related work. In section 3, we detailed and present the proposed approach. Section 4, the experimental results are discussed and compared with existing approaches. Section 5, conclusion and some perspectives are drawn.

2 Related Work

Minimizing energy consumption is a very important issue in MANETs. During the last decade, the researcher community has made considerable efforts to develop energy-efficient routing protocols based on genetic algorithms. Therefore, we propose some of the work carried out in this field.

In the study of Ibukunola et al. [6], the objective is to describe the Geographical Adaptive Fidelity (GAF) energy model, which is one of the bestknown topology management models used to improve energy efficiency in MANETs by grouping network nodes into virtual grids. In order to minimize the energy consumption, the authors used the genetic algorithms and the simulated annealing metaheuristics in MANETs modeled by rectangular GAF and compare them.

Sonia Ahuja et al. [7], present an energyefficient hybrid routing algorithm in MANETs using genetic algorithms and ACO Ant colony optimization. To select the optimized path between the mobile nodes, the proposed genetic algorithm depends on the minimum cost of the multicast tree and bounded end-to-end delay.

Brindha et al. [8], proposed an energy-efficient unicast routing protocol using genetic algorithms in MANETs. The proposed work considers multiple QoS metrics such as end-to-end delay, bandwidth, hop count and energy as important metrics for effective and reliable path selection.

Antipathy et al. [9], presented an energy and mobility aware route optimization technique based on genetic algorithms. For selecting the optimal path, the proposed route optimization technique applied a fitness function based on three metrics, namely: the estimated geometrical distance (EGD), min-max battery capacity (MMBC) and node connectivity index (NCI).

Pawan et al. [10], proposed a new routing protocol in MANETs using genetic algorithms to select a path that consumes less energy to ensure the communication between the source and the destination node. The authors assume that every node has all the information about their neighbors. The fitness of a path is based on the transmission power of a path, which depends mainly upon the distance between two mobile nodes.

Farden Far et al. [11], used genetic algorithms to increase the efficiency of the OLSR routing protocol and it aims at better energy conservation in MANET. The most optimal path was selected based on the remained energy of each node and the distance between the nodes. The authors used the weight factor which has been determined based on energy consumption combined with shortest paths.

Renu Choudhary et al. [12], proposed a new power-aware routing protocol for MANETs using genetic algorithms to find a path that consumes minimum power while routing data in MANETs. The proposed algorithm is based on tabledriven protocols.

Each node in the network manages a table that allows it to store the information concerning the

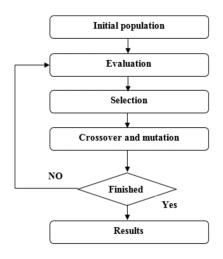


Fig. 1. The genetic algorithm steps

paths to route data to all the other neighboring nodes.

Two metrics are used to calculate the fitness of a path: (1) Average Remaining Battery Power of all the nodes in the path (2) Number of nodes selected in that path.

We report in Table 1 the main common and different points between our work and some of those mentioned above.

The feature of the proposed work comparing to those referred to in Table 1 is that we introduce in this article a combination of energy routing metrics from multiple layers. In this work, we propose a new function to calculate the fitness of the path based on this combined metric. The proposed work aims also to provide alternate paths when one path gets failed.

3 Proposed Approach

The energy efficiency problem we are concerned about is cast as an optimization problem. During the last decade, various optimization metaheuristic methods have been proposed to solve NP-hard problems in MANETs. Genetic algorithms have found a special place among those optimization methods. Genetic algorithms are described as one of the most effective metaheuristics widely used in MANETs for solving convoluted optimization problems, such as the dynamic multicast problem, routing optimization problem, QoS route selection problem, Energy-efficient based multicast routing problem [13], etc.

Our proposed approach provides energy efficiency for MANETs by using Genetic Algorithms to select the path(s) with the lowest energy cost to transfer data between two mobile nodes. The aim of using the Genetic Algorithms based routing is that complexity in finding the least costly energy path does not increase rapidly with the number of nodes of the network, which in contrast to other optimization algorithms has also been considered as an advantage [11]. New hardware implementations of genetic algorithms [14] have shown their ability to fast computation. In this regard, the Genetic algorithms are guite promising for energy-efficient routing in MANETs.

3.1 Overview of Genetic Algorithm

Genetic Algorithms are evolutionary algorithms that use techniques inspired from the Darwinian theory of evolutionary [15], The mode of operation of a GAs is modeled on biological principles of natural selection and survival of the best adapted to the environment individuals. GAs were proposed and investigated by John Holland [16], leading to his book "Adaptation in Natural and Artificial Systems", 1975.

GA is an evolutionary optimization technique, which uses special operators such as selection, crossover, and mutation to solve problems, which are difficult to solve by using conventional approaches. GAs maintain a population of candidate solutions, where each candidate solution is usually coded and it corresponds to a chromosome. A set of chromosomes forms a population, where characteristics of one population are forwarded into the next population.

GAs calculate the fitness of all individuals in the population using a fitness function. The fitness evaluation function is defined in terms of metrics to optimize; it plays an important role in GAs because it provides information about how good is each solution. To improve results, GAs select the best solutions using a selection operator. The major operation of GAs (Figure. 1) is as follows [17]:

1. The beginning of GAs is a set of solutions generate randomly called the initial population.

Computación y Sistemas, Vol. 24, No. 3, 2020, pp. 1107–1119 doi: 10.13053/CyS-24-3-3348

Authors	Resolution methods	Description	Routing Metrics Considered		
Sonia Ahuja et al. (2014)	 Genetic algorithms ACO Ant colony optimization 	Present an energy-efficient hybrid algorithm for routing in MANETs by using genetic algorithm and ACO Ant colony optimization to select the optimized path between the mobile nodes	 Bounded end-to-end delay The minimum cost of the multicast tree 		
Ganapathy et al. (2017)	 Genetic algorithms 	Present an energy and mobility aware route optimization technique based on genetic algorithms for selecting the optimal path	 Estimated geometrical distance Min-max battery capacity Node connectivity index 		
Pawan et al. (2018)	 Genetic algorithms 	Propose a new routing protocol in MANETs using genetic algorithms to select a path that consumes minimum energy to route data between two nodes in the networks.	 The transmission power of a path 		
Renu Choudhary et al. (2019)	 Genetic algorithms 	Propose a new power-aware routing protocol for MANETs, which use routing tables to get information about different nodes and apply genetic algorithms to find a path with less energy cost while routing data	 Average Remaining Battery Power of all the nodes in the path Number of nodes selected in the path 		
Our study	 Genetic algorithms 	We present a new energy-efficient routing approach based on genetic algorithms to find a path with the lowest energy cost to the destination	 Transmission and Reception power Node Connectivity Index Remaining Energy Capacity 		

Table 1.	Summary	of Works	using Ge	enetic Algorithms
----------	---------	----------	----------	-------------------

2. The evolution from one generation to the next one involves mainly three steps

a. Fitness evaluation: compute the fitness of each solution.

b. Selection: GAs select "parents" (fittest solutions) proportional to their fitness values from the current population to participate in crossover for creating the next generation.

c. Crossover and/or mutation: GA reproduces "children" from selected parents using crossover and/or mutation operators.

3. The different genetic operators can be applied to the population repeatedly. GAs stops when an acceptable solution is found, when convergence criterions met, or when a predetermined limit number of iteration is reached.

3.2 Energy Efficiency Metrics Considered in our Approach

Before selecting an appropriate metric for energyefficient routing, we must first focus on the causes of energy depletion. In MANETs, a mobile node consumes its battery energy based on the operations it performs. There are four energy consumption modes, which consumes different levels of energy [18]:

1. Transmission Mode: when a node is transmitting a packet to another node.

- 2. Reception Mode: when a node is receiving a packet from another node. The receiving node may be the destination node or just an intermediate node.
- Idle /Overhearing Mode: even when no messages are being transmitted over the medium, the nodes keep listening to the medium with listening energy. 4. Sleep Mode: when the radio is temporary switched off (no communication is possible). The node spends sleep energy.

Energy-efficient routing protocols use energy metrics to select the most efficient path. According to Waheb A. Jabbar et al. [19], the energy-efficient routing algorithms use different energy metrics to select a path, those metrics can be classified into four categories: (1) transmission power, (2) Remaining Energy capacity, (3) Estimated node lifetime and (4) Combined energy metrics.

It is no longer appropriate to use only one metric to determine the path cost. The different approaches based on a single metric, are nearsighted and do not take into account all the possible causes of energy depletion in the network. In order to avoid this, it is best to use a combination of multiple energy metrics to find the path with the lowest energy cost to the destination.

Therefore, we consider three multiple-layer energy metrics in our energy model to calculate the path cost:

- 1. Transmission and Reception Power: These parameters aim to choose paths that have low transmission and reception power. In MANETs, the transmission and reception power of a path depends mainly upon the distance between the nodes.
- Node connectivity index: The connectivity index of a node is the number of direct neighboring nodes with one-hop. By avoiding nodes with several direct neighbors, the node gains in listening energy.
- Remaining energy capacity: This parameter is important to select the next-hop node because we want to select paths, which include less depleted nodes.

This energy model minimizes the energy consumed during an active communication when mobile nodes are transmitting or receiving packets in the network, as well as during an inactive communication when mobile nodes stay idle, but they are in a listening state.

3.3 Fitness Function

In this paper, our insight is to determine a set of multiple layer energy metrics. We focus on designing a novel combined energy metric based on the described metrics and integrate it into our fitness function.

Here, for each metric used in our approach, we always consider a k-hop Path $P=N0, N1, \dots, Nk$ from the source node N0 to the destination node Nk. The following notations listed in Table 2 are used in the rest of this paper.

In order to calculate the energy cost of a node, we use the above metrics, where every metric is assigned with a weight value to adjust the impact of each routing metric as shown in the equation (1).

The energy cost function of a node is a single function that is formed by combining the weighted metrics and it aims at minimizing the weighted sum:

$$C_n(i) = \alpha_1 \left(\frac{P_{T(l)}}{P_{Tmax}} + \frac{P_{R(l)}}{P_{Rmax}} \right) + \alpha_2 \frac{N}{N_{max}} + \alpha_3 \left(1 - \frac{E_{r(l)}}{E_0} \right),$$
(1)

$$\begin{cases} \sum_{i=0}^{3} \alpha_i = 1, \\ 0 \le \alpha_i \le 1. \end{cases}$$
(2)

The basic idea of this approach is to optimize the energy efficiency by selecting the (1) minimum of Transmission and Reception Power, (2) minimum of Node connectivity index and (3) minimum of consumed energy, which is nothing more than the maximum of Remaining energy capacity:

$$\frac{\text{Econs (i)}}{\text{E0}} = \frac{\text{E0} - \text{Er (i)}}{\text{E0}} = 1 - \frac{\text{Er (i)}}{\text{E0}}.$$
 (3)

The metric of optimization is the path cost between the source node and the destination node. The objective is to find the path with the minimum total cost. The new node's energy cost function computed in equation (1) is used to calculate the paths costs between every source

Computación y Sistemas, Vol. 24, No. 3, 2020, pp. 1107–1119 doi: 10.13053/CyS-24-3-3348

Table 2. Explanation of the notations

Notations	Meaning
Cp (Pi)	Cost of path Pi
Cn(i)	Energy Cost of node Ni
PT (i)	Transmission power of node Ni
PTmax	Maximum transmission power
PR (i)	Receiving power by node Ni
PRmax	Maximum receiving power
Er (i)	Remaining energy capacity of node Ni
E0	initial energy capacity of node Ni
Econs (i)	Consumed energy by node Ni
N	Node Connectivity Index of node Ni
Nmax	Number of nodes in the network minus one

and destination nodes. Our proposed Fitness function is shown in Equation (4):

$$CP(Pi) = \sum_{i=0}^{n} Cn(i),$$
 (4)

where n indicates the number of nodes in the path.

3.4 Genetic Algorithm for Energy Efficient Routing

In this paper, a new algorithm using GAs has been proposed to find the best solution by identifying the energy-efficient path(s) between the source node and the destination node. The proposed algorithm also finds alternate paths, which can be used when the original path found is no longer operational. The adaptation of the genetic algorithm in our approach is as follow:

- Input: Network Topology, Source Node, Destination Node.
- **Output:** Optimal Solution Routing Path.

1. Generate a random initial population of feasible routing paths.

2. Calculate the fitness function of all paths belonging to the population.

3. Repeat steps 4 to 8 until an optimal solution is reached.

4. Select random parent's paths, which will participate in crossover to generate new paths.

5. Perform cross over to generate new children paths and calculate the fitness of every newly generated path.

6. Sort population by fitness after adding the newly generated children paths in population.

7. Remove the worst paths from the population.

8. Perform mutation and a new population is generated for the next iteration.

Step1: Encoding Population

In our proposed approach, a feasible solution corresponds to a path, which is represented by a succession of nodes. We adopt a decimal-coded. Very intuitively, each chromosome represents a path. Any existing feasible path is encoded by a sequence of positive integers representing the identifiers of nodes through which a routing path passes. The first locus gene is always reserved for the source node and the last locus for the destination node. Though the length of each chromosome is a variable, it should not exceed the total number of nodes present in the network. To avoid creating loops, the same node must appear only once in a chromosome. An example of path encoding is shown in Fig.2.

Step2: Initial Population

A small population size leads to rapid convergence before reaching an acceptable solution. Contrarily, if the population size is too large, this leads to unnecessary computations. In this study, the appropriate population size is obtained such that the optimum reached cannot be improved easily. After several trials and experiments, we use a set of 100 feasible routing paths generated randomly as an initial population.

Step3: Fitness Evaluation

The fitness function takes a single solution as a parameter and returns a value indicating how good the solution is. After generating the initial population, we will select the best individuals, who

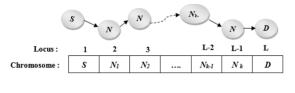


Fig. 2. Routing Path Encoding

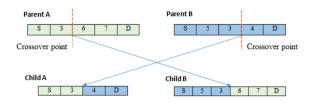


Fig. 3. Example of Single-Point Crossover

will participate in the improvement of our population. The selection of individuals depends on fitness function values. In this work, we consider Equation (4) as the fitness function.

Step 4: The Selection of Individuals

This step is about selecting the best parents from the population and forming a mating pool. Whether a parent is selected from the population is a matter of probability. There are different methods of selection in GAs literature [20]. The well-known is the "roulette wheel" method, the "elitist" method and the "tournament" method. In our approach, we used the elitist method to select the best individuals according to their fitness values.

Step 5: The Crossing of Individuals

The crossing consists of combining two individuals (called parents) of the mating pool to bring out two new individuals (called children), with characteristics from both parents but not necessarily better than the parents.

Many crossover operators exist in GAs literature [20]. The main ones are "single-point crossover", "double-point crossover", "Multi-point crossover", "Uniform crossover". The single-point crossover is the most common.

In our approach, we apply a single-point crossover. We can assume that any two parents are chosen for the crossover process. These two

parents should contain at least one common intermediate node, which is considered as a meeting point to perform crossover. To generate child1, we copy all the nodes from parent A into child A up to the meeting point, and then copy remaining nodes from parent B into child A. Same process is done for generating child B, we copy all the nodes from parent B to child B up to the meeting point and then copy remaining nodes from parent A into child B. An example of Single-Point Crossover is shown in Fig.3.

Step 6: Mutation

The mutation is usually applied after the process of crossover. This operator is applied to children to improve their fitness value by randomly modifying, with a small mutation probability, the value of a component of the individual. The mutation is traditionally considered a marginal operator although it somehow confers on genetic algorithms the property of ergodicity (i.e. all points in the search space can be reached). This operator is therefore of great importance. It has a dual role in performing a local search and/or exit a trap (remote search).

In our approach, to perform the mutation over an individual, instead of randomly selecting a gene, as in standard GA, we select the node in the chromosome, which dissipates the maximum energy. The purpose of selecting this node for mutation is to reduce the total energy dissipation by the node and hence, to increase the network lifetime. This can be done by decreasing the node connectivity index of the selected node.

Step 7: Convergence

The Genetic Algorithm starts with a random initial population. The steps of GAs are repeated until reaching an end criterion. Once the maximum number of generations reached, we get a population of best solutions.

This can be overcome by setting an appropriate number of iterations for the genetic algorithm. In our approach, the number of iterations is set to 30 after carrying out some preliminary runs on each data set.

ISSN 2007-9737

1114 Saïd Khelifa, Zoulikha Mekkakia Maaza

Individuals					Routi	ng Path				
	Node 1st	Node 2nd	Node 3rd	Node 4th	Node 5th	Node 6th	Node 7th	Node 8th	Node 9th	Node 10th
Indv01	1	2	10	9	5	4	3	6	0	0
Indv02	1	2	4	5	9	3	6	0	0	0
Indv03	1	7	2	10	3	5	6	0	0	0
Indv04	1	7	2	4	3	9	10	8	6	0
Indv05	1	2	4	3	9	10	7	6	0	0
Indv30	1	2	7	10	8	5	9	3	6	0
Indv31	1	5	8	10	2	7	9	4	6	0
Indv32	1	5	4	7	2	10	8	6	0	0
Indv98	1	3	4	5	9	7	2	10	8	6
Indv99	1	3	4	9	5	8	10	2	7	6
Indv100	1	3	4	2	7	9	10	8	5	6

Table 3.	The Initial	Population
----------	-------------	------------

Individuals **Routing Path** Fitness Node 2nd 5th 6th 7th 8th 10th 1st 3rd 4th 9th Indv01 40,49833 Indv02 25,936 Indv03 30,266 Indv04 42,72033 Indv05 48,3203333 Indv30 51,7266667 Indv31 33,4463333 Indv32 38,214 Indv98 59,7383333 Indv99 44,506 Indv100 43,6196667

Table 4. Population evaluation

4 Results

MATLAB R2010a software has been used to implement the proposed Genetic Algorithm approach. Our studies involve a random network of 10 nodes. In this study, node 1 is set as the source node and node 6 is the destination node.

The performance of the Genetic Algorithm is greatly affected by several parameters, such as the population size, the selection rate, the crossover and mutation rates. Several experiments are conducted to study the impact of those parameters on the performance of our approach. In our experiments, we have observed that the performance of our proposed Genetic Algorithm can be improved when the selection rate is increased up to 0.6–0.9, the mutation rate is increased up to 0.4–0.6, and the crossover rate is increased up to 0.7–0.9.

The genetic parameters used in our approach are as follows:

Selection Rate: 0.8,

Crossover Operator sed: One-point crossover,

Crossover Rate:	0.7,
Mutation Rate:	0.05,
Individual Number:	100,
Iterations Number:	30.

Individuals					Routir	ng Path					Fitness
	Node 1st	Node 2nd	Node 3rd	Node 4th	Node 5th	Node 6th	Node 7 th	Node 8th	Node 9th	Node 10th	
Indv02	1	2	4	5	9	3	6	0	0	0	25,936
Indv13	1	2	4	7	5	3	6	0	0	0	28,98666
Indv03	1	7	2	10	3	5	6	0	0	0	30,266
Indv31	1	5	8	10	2	7	9	4	6	0	33,4463333
Indv32	1	5	4	7	2	10	8	6	0	0	38,214
Indv01	1	2	10	9	5	4	3	6	0	0	40,49833
Indv04	1	7	2	4	3	9	10	8	6	0	42,72033
Indv99	1	3	4	9	5	8	10	2	7	6	44,506
Indv30	1	2	7	10	8	5	9	3	6	0	51,7266667

Table 5. The Selected Population

Table 6. The Cross Popula	ation
---------------------------	-------

Individuals					Routin	ig Path					Fitness
	Node 1st	Node 2nd	Node 3rd	Node 4th	Node 5th	Node 6 th	Node 7 th	Node 8th	Node 9th	Node 10th	
Indv02	1	2	4	5	9	3	6	0	0	0	25,936
Indv101	1	2	10	3	5	6	0	0	0	0	28,94366
Indv13	1	2	4	7	5	3	6	0	0	0	28,98666
Indv03	1	7	2	10	3	5	6	0	0	0	30,266
Indv31	1	5	8	10	2	7	9	4	6	0	33,4463333
Indv32	1	5	4	7	2	10	8	6	0	0	38,214
Indv01	1	2	10	9	5	4	3	6	0	0	40,49833
Indv102	1	7	2	10	9	5	4	3	6	0	42,506
Indv04	1	7	2	4	3	9	10	8	6	0	42,72033
Indv99	1	3	4	9	5	8	10	2	7	6	44,506
Indv30	1	2	7	10	8	5	9	3	6	0	51,726666

Step1: Initial Population

The initial population of 100 individuals is shown in Table 3.

Table 3 illustrates:

- Horizontally: Individuals forming the initial population and representing the feasible routing paths.
- Vertically: positive integers that represent the IDs of nodes through which a routing path passes.

 A '0' will appear in a row as an element to signify a blank space.

Step2: Fitness Evaluation

This step is to evaluate each individual in the population according to equation (4) as shown in Table 4.

- The initial population cost is 41.235 and the cost of the best path is 25,936.
- Best Path of the population: Path No 2.
- Path cost = 25,936.

ISSN 2007-9737

1116 Saïd Khelifa, Zoulikha Mekkakia Maaza

Individuals					Routin	ig Path					Fitness
	Node 1st	Node 2nd	Node 3rd	Node 4th	Node 5th	Node 6 th	Node 7th	Node 8th	Node 9th	Node 10th	
Indv02	1	2	4	5	9	3	6	0	0	0	25,936
Indv101	1	2	10	3	5	6	0	0	0	0	28,94366
Indv13	1	2	4	7	5	3	6	0	0	0	28,98666
Indv03	1	7	2	10	3	5	6	0	0	0	30,266
Indv31	1	5	8	10	2	7	9	4	6	0	33,4463333
Indv32	1	5	4	7	2	10	8	6	0	0	38,214
Indv01	1	2	10	9	5	4	3	6	0	0	40,49833
Indv102	1	7	2	10	9	5	4	3	6	0	42,506
Indv04	1	7	2	4	3	9	10	8	6	0	42,72033
Indv99	1	3	4	9	5	8	10	2	7	6	44,506
Indv30	1	2	7	10	8	5	9	3	6	0	51,7266667

Table 7. The Mutated Population

Table 8. Best Individuals

Fitness	Routing Path											
	Node 10th	Node 9th	Node 8th	Node 7 th	Node 6th	Node 5th	Node 4th	Node 3rd	Node 2nd	Node 1 st		
21,985	0	0	0	0	0	0	6	4	5	1		
23,18366	0	0	0	0	0	6	4	2	7	1		
21,807	0	0	0	0	0	0	6	4	7	1		
23,7576667	0	0	0	0	0	6	8	10	7	1		
22,456667	0	0	0	0	0	6	7	9	5	1		

Table 9. Optimal Solution

Routing Path										
Node 1 st	Node 2nd	Node 3rd	Node 4th	Node 5th	Node 6th	Node 7 th	Node 8th	Node 9th	Node 10th	
1	7	4	6	0	0	0	0	0	0	21,807

- Route = [1, 2, 4,5, 9, 3, 6].
- The number of active nodes = 7.

Step 3: Since Nbr = 0 < Nbrmax = 30, we proceed to step 4.

Step 4: Selected Population

In this step, we select 80 percent of the individuals forming the initial population as shown in Table 5. In our study, individuals are sorted in descending order according to their fitness value.

Step 5: Cross Population

70 percent of the selected individuals are used to do cross over. Take the following example From Table 6:

- Parent1 = Path No 1= [1, 2, 10, 9, 5, 4, 3, 6].
- Path cost = 40, 49833.
- Parent2 = Path No 3 = [1, 7, 2, 10, 3, 5, 6]

Computación y Sistemas, Vol. 24, No. 3, 2020, pp. 1107–1119 doi: 10.13053/CyS-24-3-3348

Approaches	Optimal path cost	Route	Number of active nodes
Pawan et al. [10]	51.74633	[1, 2, 7, 9, 3, 6]	6
Choudhary et al. [12]	36.23633	[1, 2, 10, 3, 6]	5
Proposed approach	21,80700	[1, 7, 4, 6]	4

- Table 10. Results comparison

- Path cost = 30,266.
- Node Selected for Cross Over = 10.
- Child1 = Path No 101 = [1, 2, 10, 3, 5, 6].
- Path cost = 28, 94366.
- Child2 = Path No 102 = [1,7,2,10,9,5, 4, 3, 6].
- Path cost= 42,506.

It can be observed that the crossover operation generates a new path (child 1), which have less path cost as compared to both of the parents.

Step 6: Mutated Population

As shown in Table 7, this step is for performing mutation. In this example, a mutation with probability 0.05 for all individuals is performed.

The fitness of the population is improving after each iteration. The resulting population becomes a new population. We increment the generation Nbr by 1 and we proceed to step 3.

Step 7-a: Best Individuals

The average path cost in this population after 30 iterations is minimized to 23.0427 and the cost of the optimal path is 21,807.

Step 7-b: Optimal Solution

In this stage, we get the optimal path with the lowest energy cost.

- Optimal path cost = 21,807.
- Route = [1, 7, 4, 6].
- The number of active nodes = 4.

Many energy-efficient routing approaches based on genetic algorithms have been developed, which are usually based on different energy routing metrics applied for selecting the optimized path. For effective benchmarking, we conducted a series of experiments varying the energy routing metrics. For that, we choose to consider the study performed by Pawan et al. [10], and the study performed by Choudhary et al. [12]. The reason for selecting these studies is because of the similar aim in finding the least costly energy path. Further, the selected studies used different energy routing metrics.

In the study of Pawan et al. [10], The fitness of a path is based on transmission power as an energy metric. While, in the study of Choudhary et al. [12] the fitness of a path is based on two metrics: the average remaining battery power of all the nodes in the path, and the number of nodes selected in that path. However, the experimental environment, as well as the design parameters of Pawan et al. [10] and Choudhary et al. [12], differs from our approach, and for performing comparative analysis we required the similar testbed. Therefore, in order to compare the overall performance of our Genetic Algorithm, we implement the principle of the Genetic Algorithm introduced by Pawan et al. [10] and Choudhary et al. [12] using the same parameters as in our approach.

When implementing the study of Pawan et al. [10], we get an optimal path with a number of nodes equal to 6 and path cost equal to 51.74633. We note that our proposed algorithm selects a path having 20% less number of active nodes with less path cost. However, when implementing the study of Choudhary et al. [12], we get an optimal path having a number of nodes equal to 5 and path cost equal to 36.23633. We note that our proposed algorithm selects a path having a 10% less number of active nodes with less path cost.

Table 10 summarizes the results comparison of our approach with the other two implemented approaches.

Our proposed approach offers better results than the other approaches studied. The results obtained confirm the potential of the proposed Genetic Algorithm.

5 Conclusion and Future Work

Energy consumption is a very challenging issue in MANETs. In this paper, in the context of optimizing the energy consumption while routing data in MANETs, a new energy efficiency approach based on genetic algorithms is proposed and implemented.

The proposed approach can comprehensively assess three proposed multiple-layer energy routing metrics (Transmission and Reception Power, Node connectivity index, and Remaining energy capacity). These metrics are combined according to Equation (1) and used for calculating the energy quality of mobile nodes. Then, genetic operators such as selection/ crossover and mutation are applied for selecting an optimal path that consumes less energy to ensure the communication between the mobile nodes according to the minimum value of the fitness function. After several trials and experiments, the appropriate population size was determined and used with the selected GA operators rate to get the best fitness function value.

Our proposed approach provides us a set of optimal paths with less energy cost to transfer data from the source node to the destination node. Since MANET are dynamic and links between nodes forming a path are likely to have a break at any time, our approach uses an alternate path for data transfer.

Our approach is compared to other recent studies that solve the same instance. The proposed approach achieves a better performance than the study performed by Pawan et al. [10], and the study performed by Choudhary et al. [12]. The fitness value of the Optimal path generated by our approach is 21,80700 while Pawan et al. [10] and Choudhary et al. [12] studies generated a path cost of 51.74633 and 36.23633 respectively. The outcomes show the effectiveness of the proposed approach solve the problem to of energy consumption.

Future studies will be conducted to implement our GA approach on a mobile ad hoc network having thousands of mobile nodes, and its performance can be checked. Also, future work may focus on comparing our approach to other metaheuristic algorithms like the firefly algorithm and Tabu search to check If they can equally minimize energy consumption effectively as GA achieved in this study.

References

- Tareq, M., Alsaqour, R., Abdelhaq, M., & Uddin, M. (2017). Mobile ad hoc network energy cost algorithm based on artificial bee colony. *Wireless Communications and Mobile Computing*, Vol. 2017, pp. 1–14. DOI:10.1155/2017/4519357.
- Meenakshi, M. & Kalaivani, C.T. (2014). Enhance node lifetime using residual battery capacity in mobile adhoc networks. *Applied Mechanics and Materials*, Vol. 573, pp. 377–380. DOI:10.4028/ www.scientific.net/amm.573.377.
- Li, F., Wu, K., & Lippman, A. (2008). Minimum energy cooperative path routing in all-wireless networks: NP-completeness and heuristic algorithms. *Journal of Communications and Networks*, Vol. 10, No. 2, pp. 204–212. DOI: 10.1109/JCN.2008.6389840.
- Martins, S.L. & Ribeiro, C.C. (2006). Metaheuristics and applications to optimization problems in telecommunications. *Handbook of Optimization in Telecommunications*, pp. 103–128. DOI:10.1007/978-0-387-30165-5_4.
- Lu, T. & Zhu, J. (2013). Genetic algorithm for energy-efficient QOS multicast routing. *IEEE Communications Letters*, Vol. 17, No. 1, pp. 31–34. DOI:10.1109/Icomm.2012.112012.121467.
- Modupe, I.A., Olugbara, O.O., & Modupe, A. (2013). Minimizing energy consumption in wireless ad hoc networks with meta heuristics. *Procedia Computer Science*, Vol. 19, pp. 106–115. DOI: 10.1016/j.procs.2013.06.019.
- 7. Ahuja, S., Kaur, S. (2014). an energy-efficient approach for routing in MANETS using GA and ACO. *International Journal of Science and Research*, Vol. 3, No. 8, pp.1044–1049.
- Brindha, C.K., Nivetha, S.K., & Asokan, R. (2014). Energy efficient multi-metric qos routing using genetic algorithm in manet. *International Conference on Electronics and Communication Systems (ICECS)*, pp. 1–6.
- Mathiyalagan, G. & Wahi, A. (2017). Energy and mobility aware route optimization technique based on genetic algorithm in MANETs. *International Journal of Mobile Network Design and Innovation*, Vol. 7, No. 2, pp. 69–77. DOI:10.1504/IJMNDI. 2017.085741.
- 10. Pawan-Sharma, R.K., Sharma, A.K., & Jain, V. (2017). Genetic algorithm-based routing protocol for

energy efficient routing in manets. *Next-Generation Networks*, Vol. 638, pp. 33–40. DOI:10.1007/978-981-10-6005-2_4.

- 11. Fardin-Far, S. & Alaei, M. (2018). A new method to reduce energy consumption in manet network routing based on OLSR protocol and genetic algorithm. *Journal of Advances in Computer Research*, Vol. 9, No. 3, pp. 55–70.
- Choudhary, R. & Sharma, P.K. (2018). An efficient approach for power aware routing protocol for MANETs using genetic algorithm. *Emerging Trends in Expert Applications and Security*, Vol. 841, pp. 133–138. DOI:10.1007/978-981-13-2285-3_17.
- Bushan-D'souza, M., Alousiousfernandes, E., Manjaiha, D.h., & Pinto, J. (2017). Applications of genetic algorithms in MANET. *International Journal* of Latest Trends in Engineering and Technology, Special Issue, Vol. 2017, pp. 218–220.
- Ahmadi, F., Tati, R., Ahmadi, S., & Hossaini, V. (2011). New hardware engine for genetic algorithms. *Genetic and Evolutionary Computing* (ICGEC 11), Fifth International Conference on Genetic and Evolutionary Computing, pp.122–126.
- **15. Holland, J.H. (1992)**. Genetic algorithms. *Scientific American*, Vol. 267, No. 1, pp. 66–72. DOI:10.1038/ scientificamerican0792-66.

- **16. Holland, J.H. (1975).** Adaptation in Natural and Artificial Systems. The University of Michigan press, Ann arbor, USA.
- Yachba, K., Gelareh, S., & Bouamrane, K. (2016). Storage management of hazardous containers using the genetic algorithm. *Transport and Telecommunication Journal*, Vol. 17, No. 4, pp. 371–383. DOI:10.1515/ttj-2016-0033.
- Anish, K., Suthendran, K., & Arivoli, T. (2018). Challenges on energy consumption in MANET: a survey. *International Journal of Pure and Applied Mathematics*, Vol. 119, No.12, pp. 13735–13741.
- Jabbar, W.A., Ismail, M., Nordin, R., & Arif, S. (2016). Power-efficient routing schemes for MANETs: a survey and open issues. *Wireless Networks*, Vol. 23, No. 6, pp. 1917–1952. DOI: 10.1007/s11276-016-1263-6.
- Mirjalili, S. (2019). Genetic Algorithm. Evolutionary Algorithms and Neural Networks Studies in Computational Intelligence, Vol. 780, pp. 43–55.

Article received on 18/03/2020; accepted on 11/04/2020. Corresponding author is Saïd Khelifa.